Porto de Itajaí

MOVIMENTO MENSAL - 2008

CARGA GERAL (t)	SENT	NAV	jan	fev	mar	abr	maio	jun	jul	ago	set	out	nov	dez	TOTAL 2008	TOTAL 2007	%
AÇUCAR	EXP	LC	-	-	-	87	88		-	-	25	-	-	-	200	70.215	-100
FRANGO CONGELADO	EXP	LC	18.654	26.242	22.284	27.248	24.226	25.950	20.076	42.387	34.547	44.737	21.917	-	308.268	383.331	-20
CARNE CONGELADA	EXP	LC	513	288	2.947	2.854	2.640	2.182	1.053	4.218	3.134	957	1.719	-	22.505	55.745	-60
OUTROS PRODUTOS CONGELADOS	EXP	LC	-	59	185	624	-	77	-	938	348	56	61	-	2.348	10.428	-77
TEXTEIS	EXP	LC	449	455	494	224	427	202	127	86	121	25	133	-	2.743	4.102	-33
VIDRO	EXP	LC	117	22	-	-	-	-	-	-	-	-	-	-	139	5.570	-98
TABACOS	EXP	LC	1.868	2.528	1.778	2.538	1.168	3.003	1.037	3.157	4.356	5.062	2.628	-	29.123	27.887	4
MADEIRA E DERIVADOS	EXP	LC	11.840	23.415	15.983	16.409	18.588	9.894	5.911	18.449	11.816	9.239	5.990	-	147.534	289.798	-49
PAPEL	EXP	LC	1.184	951	851	1.279	3.294	791	373	455	871	1.162	780	-	11.991	17.158	-30
MAQUINAS,MOTORES E ACESSORIOS	EXP	LC	2.120	4.521	6.558	6.415	9.430	5.632	1.446	4.508	7.117	4.508	3.834	-	56.089	66.349	-15
PRODUTOS CERÂMICOS	EXP	LC	5.301	6.294	7.094	3.500	9.008	2.062	1.933	1.402	1.133	1.122	1.338	-	40.187	112.526	-64
DIVERSOS	EXP	LC	8.413	10.028	8.832	10.241	8.477	5.572	4.725	7.226	4.807	6.111	7.481	-	81.913	115.199	-29
MAÇA	EXP	LC	-	775	1.442	3.674	1.285	3.881	26	-	-	-	-	-	11.083	15.907	-30
DIVERSOS	EXP	CB	1.168	350	709	748	798	150	82	580	325	557	343	-	5.810	2.703	115
MAQUINAS,MOTORES E ACESSÓRIOS	IMP	LC	770	5.179	634	2.231	488	1.946	1.221	2.676	4.842	2.575	1.073	-	23.635	14.309	65
ELETRO ELETRÔNICOS	IMP	LC	96	671	457	87	185	413	505	759	571	1.040	131	-	4.915	1.967	150
PRODUTOS QUÍMICOS	IMP	LC	974	1.077	63	569	305	703	201	303	1.439	5.841	87	-	11.562	11.105	4
BEBIDAS	IMP	LC	-	820	1.153	2.368	844	2.204	301	1.074	1.408	3.082	1.997	-	15.251	4.059	276
PAPEL	IMP	LC		1.183	1.273	1.248	947	331		26	39	51	96		5.194	-	
PRODUTOS TÊXTEIS	IMP	LC	4.192	5.679	790	3.332	578	2.480	3.413	4.688	2.491	7.966	2.066	-	37.675	19.823	90
DIVERSOS	IMP	LC	21.816	34.586	22.323	23.689	26.789	16.090	24.947	35.447	32.067	43.960	20.527	-	302.241	337.750	-11
DIVERSOS	IMP	CB	1.617	1.468	2.557	459	45	312	231	47	-	909	2.039	-	9.684	10.146	-5
SUBTOTAL			81.092	126.591	98.407	109.824	109.610	83.875	67.608	128.426	111.457	138.960	74.240	-	1.130.090	1.576.077	-28
GRANEL SÓLIDO (t)																	
MILHO	IMP	LC	-	-	-	-	-	-	-	-	-	-	-	-	-	-	-
TRIGO	IMP	CB	-	-	-	-	-	-	-	-	-	-	-	-	-	-	-
SORGO	IMP	LC	-	-	-	-	-	-	-	-	-	-	-	-	-	-	-
TRIGO	IMP	LC	-	-	-	-	-	-	-	-	-	-	-	-	-	-	-
AÇUCAR DEMERARA	IMP	CB	-	-	-	-	-	-	-	-	-	-	-	-	-	-	-
FERTILIZANTE	IMP	LC	-	-	-	-	-	-	-	-	-	-	-	-	-	-	-
SUBTOTAL			-	-	-	-	-	-	-	-	-	-	-	-	-	-	
GRANEL LÍQUIDO (t)																	
ÁGUA	EXP	LC	767	594	1.104	187	92	220	150	-	-	-	-	-	3.114	4.625	-33
ÓLEO VEGETAL	IMP	LC	-	-	-	-	-	-	-	-	-	-	-	-	-	-	
ÁGUA	EXP	CB	196	167	84	40	86	57	17	52	58	130	32	172	1.091	3.775	-71
ABASTECIMENTO DE NAVIOS	EXP	CB	-	-	-	-	-	-	-	-	-	-	-	-	-	-	-
SUBTOTAL			963	761	1.188	227	178	277	167	52	58	130	32	172	4.205	8.400	-50
TECONVI																	
DIVERSOS	EXP	LC	198.168	211.451	253.924	181.763	207.976	209.477	221.084	154.010	161.633	149.185	90.492	4.507	2.043.670	3.414.084	-40
	EXP	CB	1.915	1.261	1.903	763	1.160	755	1.068	1.462	1.434	1.622	226	3.867	17.436	9.135	91
	IMP	LC	166.342	142.833	143.832	137.571	128.348	140.061	126.291	123.586	117.209	135.852	101.082	23.634	1.486.641	1.470.335	1
	IMP	CB	8.806	2.588	3.499	1.843	1.761	1.825	3.879	5.631	2.853	6.120	1.838	8.922	49.565	59.922	-17
SUBTOTAL			375.231	358.133	403.158	321.940	339.245	352.118	352.322	284.689	283.129	292.779	193.638	40.930	3.597.312	4.953.476	-27
GRANEL LÍQUIDO - TERMINAIS					-												
SODA CÁUSTICA	IMP	CB	4.421	8.827	4.485	2.901	8.689	8.816	4.412	4.401	3.998	10.963	4.010	4.028	69.951	66.736	5
DERIVADOS DE PETROLEO	IMP	CB													-	-	
SUBTOTAL			4.421	8.827	4.485	2.901	8.689	8.816	4.412	4.401	3.998	10.963	4.010	4.028	69.951	66.736	5
CARGA GERAL - TERMINAL BRASKARNE																	
CONGELADOS	EXP	LC	8.816	4.508	13.590	11.751	6.896	9.019	7.152	20.684	16.643	12.072	7.938	13.421	132.490	198.845	-33
CARGA GERAL	IMP	LC	330	2.539	-	-	400	135	722	-	-	458	475	-	5.059	1.390	264
CARGA GERAL	EXP	LC	53	-	-	-	-	171	-	-	-	-	-	-	224	24.825	-99
CONGELADOS	IMP	LC	-	-	1.460	-	-	-	-	-	-	-	-	-	1.460	11.240	-87
SUBTOTAL			9.199	7.047	15.050	11.751	7.296	9.325	7.874	20.684	16.643	12.530	8.413	13.421	139.233	236.300	-41
CARGA GERAL - TERMINAL TROCADEIRO																	
CARGA GERAL	IMP	CB	-	-	-	-	-	-	-	-	-	-	-	-	-	335.436	
PORTONAVE																	
CARGA GERAL/CONTAINER	EXP	LC	50.727	54.804	84.342	76.380	130.962	132.941	165.751	187.179	177.607	191.151	118.431	50.661	1.420.936	87.883	
CARGA GERAL/CONTAINER	IMP	LC	24.827	33.200	15.400	24.016	39.734	48.221	58.717	95.511	95.057	124.178	67.899	5.197	631.957	45.576	
TEPORTI																	
CARGA GERAL/CONTAINER	EXP	LC			2.964	-	3.687	2.415	-	966	1.600	533	920	948	14.033		
CARGA GERAL/CONTAINER	IMP	LC			904	-	-	-	-	-	-	-	-	-	904		
EXPORTAÇÃO		LC	308.990	346.935	424.372	345.174	428.244	413.489	430.844	445.665	425.758	425.920	263.662	69.537	4.328.590	4.904.477	-12
		CB	3.279	1.778	2.696	1.551	2.044	962	1.167	2.094	1.817	2.309	601	4.039	24.337	15.613	56
SUBTOTAL			312.269	348.713	427.068	346.725	430.288	414.451	432.011	447.759	427.575	428.229	264.263	73.576	4.352.927	4.920.090	-12
IMPORTAÇÃO		LC	219.347	227.767	188.289	195.111	198.618	212.584	216.318	264.070	255.123	325.003	195.433	28.831	2.526.494	1.917.554	32
		CB	14.844	12.883	10.541	5.203	10.495	10.953	8.522	10.079	6.851	17.992	7.887	12.950	129.200	472.240	-73
SUBTOTAL			234.191	240.650	198.830	200.314	209.113	223.537	224.840	274.149	261.974	342.995	203.320	41.781	2.655.694	2.389.794	11
TOTAL DO CAIS PÚBLICO			82.055	127.352	99.595	110.051	109.788	84.152	67.775	128.478	111.515	139.090	74.272	172	1.134.295	1.584.477	-28
TOTAL DO TECONVI			375.231	358.133	403.158	321.940	339.245	352.118	352.322	284.689	283.129	292.779	193.638	40.930	3.597.312	4.953.476	-27
TOTAL DO CAIS PÚBLICO + TECONVI			457.286	485.485	502.753	431.991	449.033	436.270	420.097	413.167	394.644	431.869	267.910	41.102	4.731.607	6.537.953	-28
TOTAL TERMINAIS PRIVATIVOS			89.174	103.878	123.145	115.048	190.368	201.718	236.754	308.741	294.905	339.355	199.673	74.255	2.277.014	771.931	195
TOTAL GERAL			546.460	589.363	625.898	547.039	639.401	637.988	656.851	721.908	689.549	771.224	467.583	115.357	7.008.621	7.309.884	-4

Porto de Itajaí

MOVIMENTO MENSAL - 2008

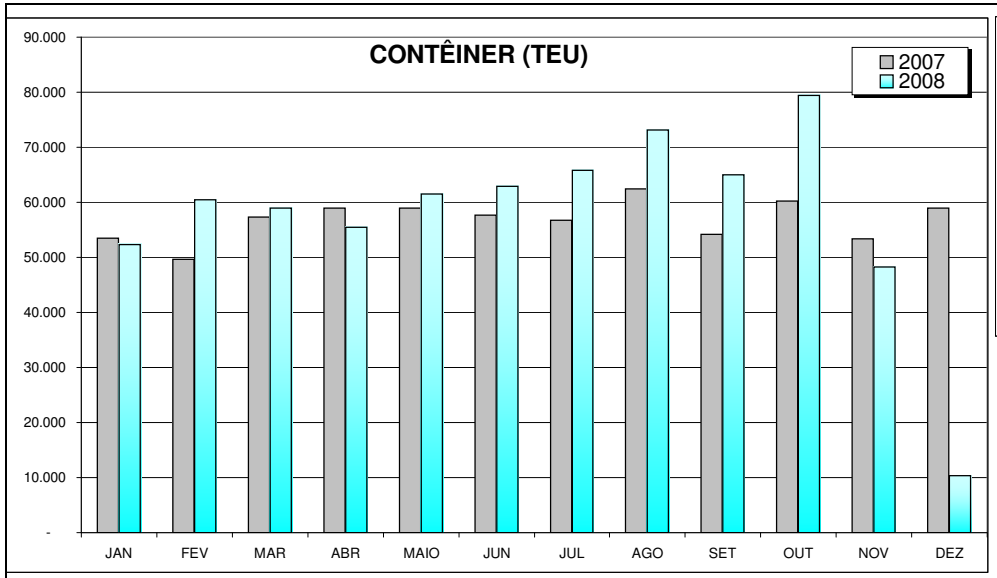

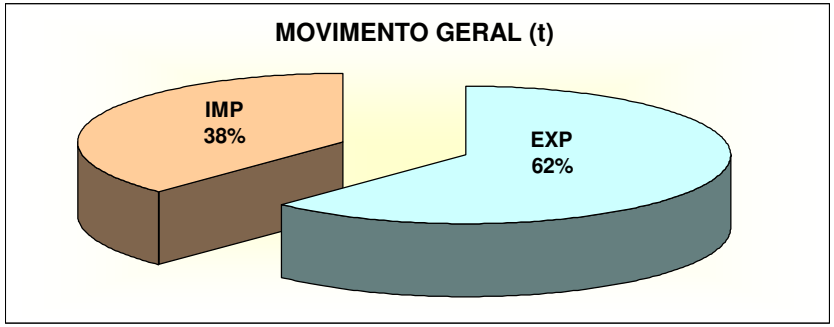

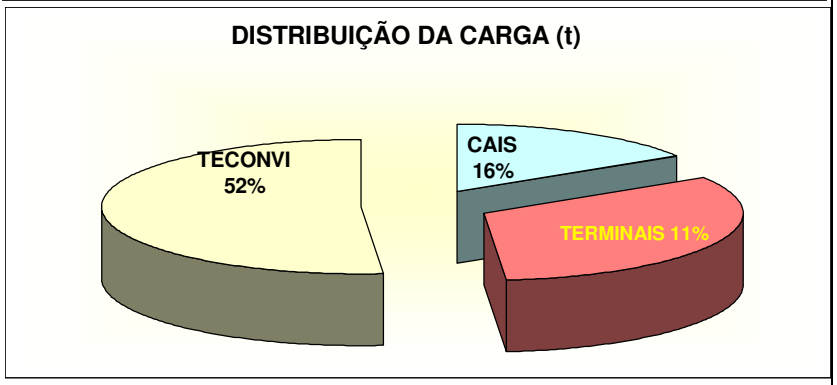

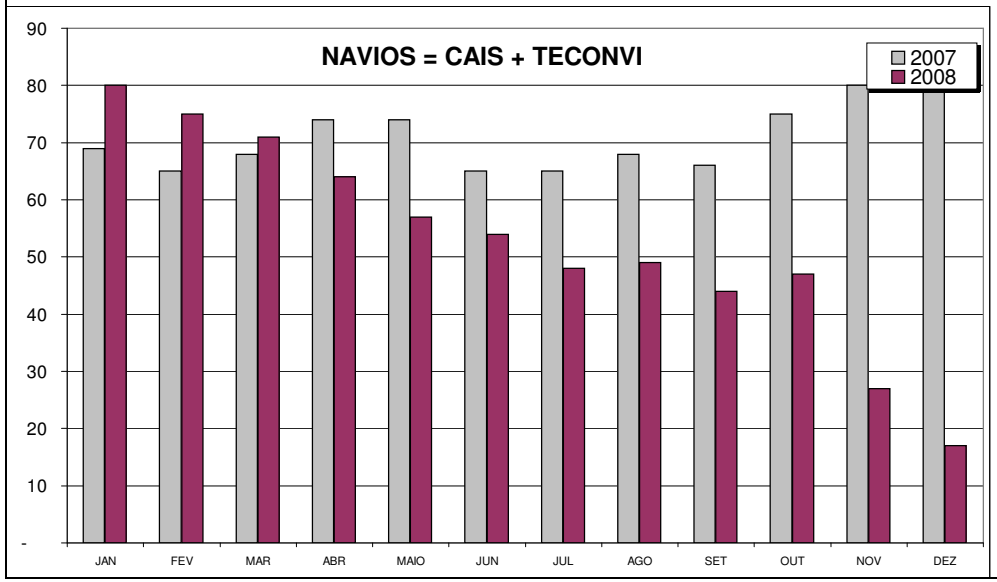

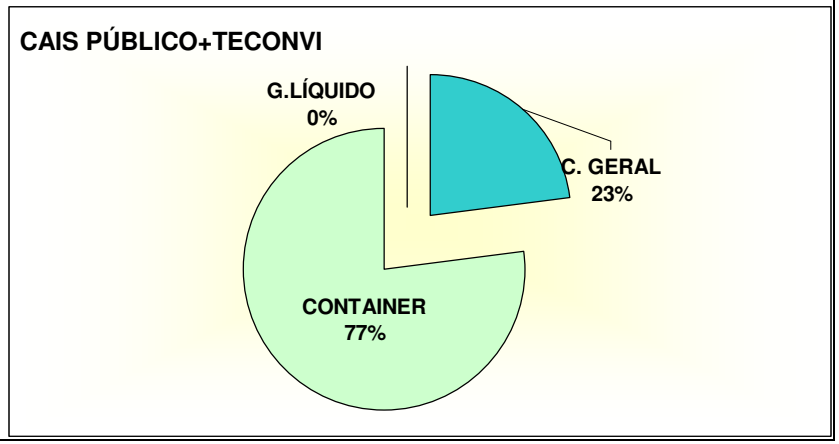

Porto de Itajaí

MOVIMENTO MENSAL - 2008
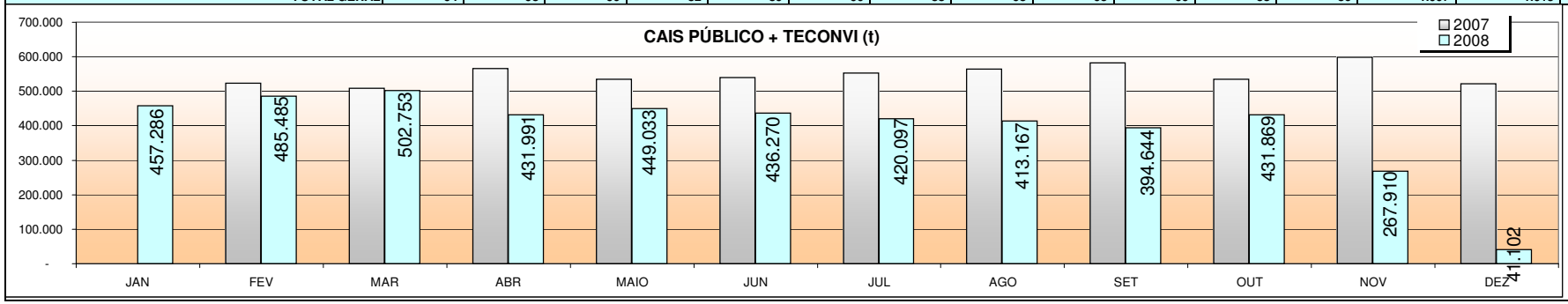
MOVIMENTO DE CONTÊINERES	SENT	NAV	jan	fev	mar	abr	maio	jun	jul	ago	set	out	nov	dez	TOTAL 2008	TOTAL 2007	%
TEU	EXP	LC	4.046	5.626	4.895	5.819	5.450	4.586	2.981	6.557	4.938	5.515	3.675	-	54.088	80.899	-33
	EXP	CB	518	169	128	339	169	76	36	264	157	273	150	-	2.279	1.217	
	IMP	LC	3.488	7.094	5.671	5.752	6.294	4.041	3.284	5.661	5.594	7.450	4.202	-	58.531	84.992	-31
	IMP	CB	733	662	224	224	20	150	92	24	-	403	962	-	3.494	4.938	-29
TOTAL CAIS PÚBLICO			8.785	13.551	10.918	12.134	11.933	8.853	6.393	12.506	10.689	13.641	8.989	-	118.392	172.046	-31
TOTAL BRASKARNE			-	-	-	-	-	-	-	-	-	46	-	-	46	1.196	
TOTAL PORTONAVE			8.054	11.480	9.430	11.614	16.632	19.547	24.493	28.650	27.474	35.932	18.781	4.452	216.539	12.379	
TOTAL TECONVI			35.522	35.486	38.565	31.676	32.977	34.471	34.923	32.007	26.872	29.784	20.440	5.880	358.603	496.231	-28
TOTAL TEPORTI															-	-	
TOTAL GERAL			52.361	60.517	58.913	55.424	61.542	62.871	65.809	73.163	65.035	79.403	48.210	10.332	693.580	681.852	2
TONELADAS	EXP	LC	50.460	75.579	68.449	74.879	78.393	59.246	36.706	82.826	68.062	72.683	45.499	-	712.782	1.110.127	-36
	EXP	CB	1.168	350	709	748	798	150	82	580	325	557	343	-	5.810	2.703	
	IMP	LC	27.847	48.803	26.693	33.524	30.136	23.706	30.490	44.860	42.269	64.516	25.738	-	398.582	386.847	3
	IMP	CB	1.617	1.468	2.556	459	45	312	231	47	-	909	2.039	-	9.683	10.144	-5
TOTAL CAIS PÚBLICO			81.092	126.200	98.407	109.610	109.372	83.414	67.509	128.313	110.656	138.665	73.619	-	1.126.857	1.509.821	-25
TOTAL BRASKARNE			-	-	-	-	-	-	-	-	-	216	-	-	216	8.457	
TOTAL PORTONAVE			69.871	88.004	99.742	100.396	170.696	181.162	223.776	282.691	272.664	315.329	186.329	55.858	2.046.518	131.275	
TOTAL TECONVI			375.110	356.714	402.885	321.681	338.993	351.664	351.819	284.689	281.450	292.779	193.638	40.508	3.591.930	4.951.906	-27
TOTAL TEPORTI															-	-	
TOTAL GERAL			526.073	570.918	601.034	531.687	619.061	616.240	643.104	695.693	664.770	746.989	453.586	96.366	6.765.521	6.601.459	2
MOVIMENTO DE VEÍCULOS	EXP	LC	-	-	-	4	9	-	-	-	-	-	17	-	30	-	
UNIDADES	EXP	CB	-	-	-	-	-	-	-	-	-	-	-	-	-	-	
	IMP	LC	-	-	-	-	-	-	-	-	-	-	-	-	-	-	
	IMP	CB	-	-	-	-	-	-	-	-	-	-	-	-	-	-	
TOTAL CAIS PÚBLICO			-	-	-	4	9	-	-	-	-	-	17	-	30	-	
TOTAL PORTONAVE															-	-	
TOTAL TECONVI			23	40	36	33	32	42	3						209	200	4
TOTAL GERAL			23	40	36	37	41	42	3	-	-	-	17	-	239	200	20
TONELADAS	EXP	LC	-	-	-	60	71	-	-	-			141	-	272	-	
	EXP	CB	-	-	-	-	-	-	-	-	-	-	-	-	-	-	
	IMP	LC	-	-	-	-	-	-	-	-	-	-	-	-	-	-	
	IMP	CB	-	-	-	-	-	-	-	-	-	-	-	-	-	-	
TOTAL CAIS PÚBLICO			-	-	-	60	71	-	-	-	-	-	141	-	272	-	
TOTAL PORTONAVE															-	-	
TOTAL TECONVI			120	330	273	259	252	318	23						1.575	1.532	3
TOTAL GERAL			120	330	273	319	323	318	23	-	-	-	141	-	1.847	1.532	21
TRÁFEGO DE NAVIOS		LC	17	23	19	20	15	12	11	13	12	14	9	-	165	245	-33
CAIS		CB	-	-	-	-	-	-	-	-	-	-	-	-	-	-	
		OUT	12	5	2	-	2	1	1	3	4	3	1	7	41	53	-23
		TOTAL	29	28	21	20	17	13	12	16	16	17	10	7	206	298	-31
TECONVI		LC	51	47	50	44	40	41	36	33	28	30	17	10	427	553	-23
		CB	-	-	-	-	-	-	-	-	-	-	-	-	-	-	
TOTAL = CAIS + TECONVI			**80**	**75**	**71**	**64**	**57**	**54**	**48**	**49**	**44**	**47**	**27**	**17**	633	851	-26
TERMINAL DOW QUÍMICA		LC			-	-	-	-	-	-	-	-	-	-	-	-	
		CB	1	2	1	1	2	2	1	1	1	3	1	1	17	17	0
		TOTAL	1	2	1	1	2	2	1	1	1	3	1	1	17	17	0
TERMINAL BRASKARNE		LC	4	4	2	3	4	4	3	3	5	5	2	2	41	80	-49
		CB													-	-	
		TOTAL	4	4	2	3	4	4	3	3	5	5	2	2	41	80	-49
TERMINAL TROCADEIRO		LC	-		-	-	-	-	-	-		-	-	-	-	-	-
		CB	-		-	-	-	-	-	-		-	-	-	-	46	-
PORTONAVE		LC	9	12	14	14	24	29	36	39	43	43	27	15	305	21	
		CB	-		-	-	-	-	-	-		-	-	-	-	-	
TEPORTI		LC			2	-	2	1	-	1	2	1	1	1	11	-	
		CB	-		-	-	-	-	-	-		-	-	-	-	-	
TOTAL = TROC + PORTONAVE+ TEPORTI			9	12	16	14	26	30	36	40	45	44	28	16	316	67	-
TOTAL GERAL			**94**	**93**	**90**	**82**	**89**	**90**	**88**	**93**	**95**	**99**	**58**	**36**	**1.007**	**1.015**	**-1**